030-0300 Entrance Door Hardware Set





DESIGNED FOR:

On-highway entrance door applications

FEATURES/BENEFITS:

- Inside lock provides override if outside paddle should be locked
- Inside "L" handle provides door closure feature
- Manually operated safety dead bolt
- Two rotor two stage rotary door latch with primary and secondary latching positions



TriMark Europe

Cedar Court Walker road Bardon Hill Coalville LE67 1TU United Kingdom Tel: +44(0)1530 512460 Fax: +44(0)1530 512461 www.trimarkeu.com

TriMark Corporation

500 Bailey Avenue P.O. Box 350 New Hampton, Iowa 50659 United States Tel: 641-394-3188 Fax: 641-394-2392 1-800-447-0343 www.trimarkcorp.com

Tri*Mark*®

AVAILABLE:

- Keyed random
- Right or left hand configurations (right hand shown)

INSTALLATION:

- (3) #10-24 UNC mounting screws (included)
- (4) 1/4-20 UNC mounting fasteners (included)

MATERIAL:

- Exterior housing and paddle, interior cover plate and "L" handle: die cast zinc alloy
- Rotors: heat treated, smooth edge stamped steel

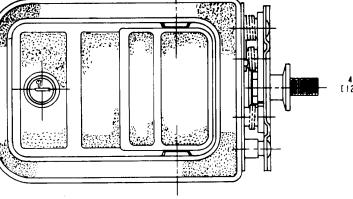
FINISH:

- Copper-nickel-chrome plated
- Black powder coated

INTERNAL LUBRICATION:

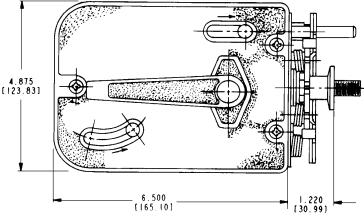
- Oven-cured dry lubricant is applied at factory on all critical moving parts
- Additional lubrication to be applied in the field if required.

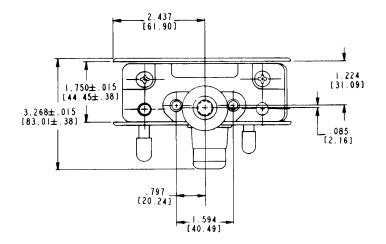
Individual part dimensions are for reference only. Refer to individual part drawings for complete dimensions, specifications, and installation procedures. Engineering assistance and application drawings are available.



For more information visit www.trimarkcorp.com

CAUTION: Applications of this system may fall within the requirements of FMVSS 206 and SAE J839 safety standards. These safety related requirements are dependent on door application, e.g. front and rear hinged doors, sliding doors, or hinged upward swinging doors. The entire door hardware system must be included in the design/analysis process latch, handle, lock mechanism, cables/rods/ linkages, fasteners, hinges, etc. This ensures compatibility of all components within the hardware system. If FMVSS 206 is a requirement, then all of the components within the door system must comply with strength, inertia and locking requirements as specified within the Standard. Note that this product complies with FMVSS 206 when tested in accordance with SAE J839 and that this system meets FMVSS 206 loads and locking requirements and may be used in FMVSS 206 applications pending Tri*Mark* application approval.





030-0300 Entrance Door Hardware Set

